County Health Rankings & Roadmaps

Building a Culture of Health, County by County

A Robert Wood Johnson Foundation program

2018 Nevada County Health Rankings and Roadmaps

John Packham, PhD Associate Dean and Director of Health Policy Research Office of Statewide Initiatives University of Nevada, Reno School of Medicine

March 14, 2018

Project Partners and Sponsors

- Robert Wood Johnson Foundation
- University of Wisconsin Population Health Institute
- Nevada Public Health Institute
- Nevada Public Health Association
- Nevada Public Health Foundation

- Carson City Health and Human Services
- Southern Nevada Health District
- Washoe County Health District
- Nevada Division of Public and Behavioral Health
- Nevada Public Health Training Center, UNR School of Community Health Sciences

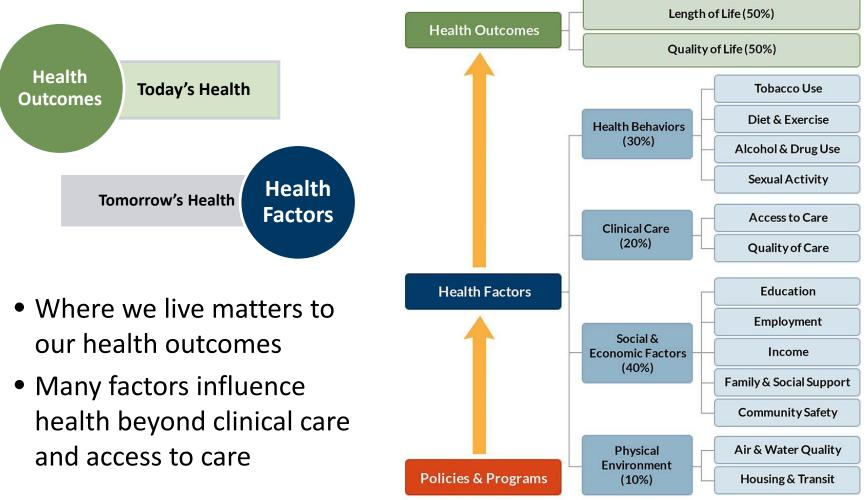
County Health Rankings & Roadmaps Building a Culture of Health, County by Count

Today's Meeting

- 2018 Nevada County Health Rankings and data
- Community health improvement efforts in northern Nevada
- Utilization of data for public health advocacy and action
- Lawmaker's perspectives on community health improvement
- Networking lunch

County Health Rankings & Roadmaps Building a Culture of Health, County by County

Two Sets of Rankings



County Health Rankings model © 2014 UWPHI

County Health Rankings & Roadmaps Building a Culture of Health, County by County

2018 Nevada Rankings Health Outcomes

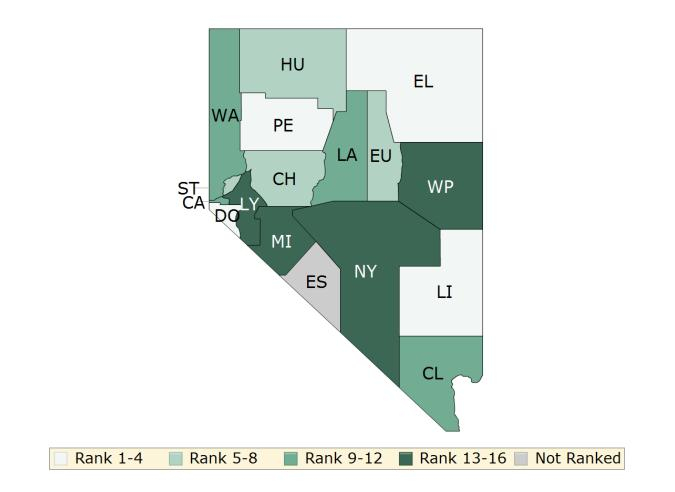
- 1.Pershing (+1)*
- 2. Douglas (+1)
- 3.Lincoln (-2)
- 4.Elko (+1)
- 5.Storey (+6)
- 6.Humboldt (+2)
- 7.Eureka (0)
- 8.Churchill (+2)
- 9. Washoe (-5)

- 10. Clark (-4)
- 11. Lander (-2)
- 12. Carson City (0)
- 13. Lyon (+1)
- 14. White Pine (-1)
- 15. Mineral (+2)
- 16. Nye (0)
- NR Esmeralda

*Change versus 2017

County Health Rankings & Roadmaps Building a Culture of Health, County by Count

2018 Nevada Rankings Health Outcomes



2018 Nevada Rankings Health Factors

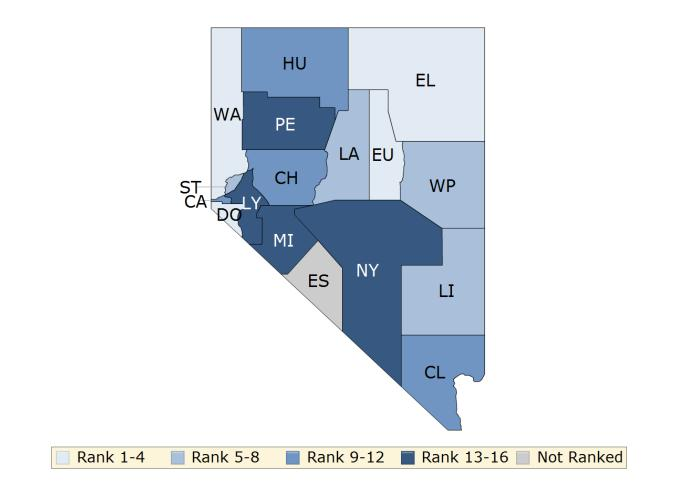
- 1. Douglas (0)*
- 2. Eureka (0)
- 3. Washoe (0)
- 4. Elko (+3)
- 5. Lincoln (+4)
- 6. Storey (-1)
- 7. Lander (-3)
- 8. White Pine (-2)
- 9. Humboldt (-1)

- 10. Carson City (0)
- 11. Churchill (0)
- 12. Clark (0)
- 13. Pershing (+1)
- 14. Lyon (+1)
- 15. Nye (+)
- 16. Mineral (+1)
- NR Esmeralda

*Change versus 2017

County Health Rankings & Roadmaps Building a Culture of Health, County by Coun

2018 Nevada Rankings Health Factors



2018 Sub-Rankings – Northern Nevada Counties

Measure	Carson City	Churchill	Douglas	Elko	Lyon	Pershing	Storey	Washoe
Health Outcomes	12	8	2	4	13	1	5	9
Length of Life	13	7	2	6	12	1	9	5
Quality of Life	9	8	5	6	13	10	2	11
Health Factors	10	11	1	4	14	13	6	3
Health Behaviors	7	8	1	11	16	12	4	2
Clinical Care	3	11	2	14	9	12	5	1
Social & Economic	12	10	2	1	14	13	7	5
Physical Environment	10	14	9	5	11	6	13	15

County Health Rankings & Roadmaps Building a Culture of Health, County by County

www.CountyHealthRankings.org

